FY 2023 FUNCTIONAL AND PROGRESS REPORT

Introduction

The Injured Patients and Families Compensation Fund (Fund) was created in 1975 to provide medical malpractice insurance for Wisconsin health care providers in excess of the provider's primary limits of coverage. The Fund provides coverage in excess of the primary limit established by statute, which is currently \$1 million per occurrence and \$3 million aggregate per year. Participation in the Fund is mandatory for health care providers as defined by Chapter 655, Wis. Stat.

The Office of the Commissioner of Insurance (OCI) provides administrative support for the Fund's operations. The Fund is governed by a 13-member Board of Governors (Board) which is chaired by the Commissioner of Insurance. The Board is comprised of four public members appointed by the Governor, three insurance industry representatives, a member named by the Wisconsin Association for Justice, a member named by the State Bar of Wisconsin, two members named by the Wisconsin Medical Society, and a member named by the Wisconsin Hospital Association.

FY23 Board of Governors (as of 6/30/2023):

Nathan Houdek, Commissioner of Insurance (Board Chair) Jeffery Bingham, Public Member (resigned October 2023) Carla Borda, Public Member Greg Schroeder, Public Member Vacancy 1, Public Member Vacancy 2, Public Member Susan Forray, Industry Representative David Maurer, Industry Representative David Nelson, Industry Representative (resigned March 2023) Vacancy 1, Industry Representative Daniel Rottier, Wisconsin Association for Justice Jerome Hierseman, State Bar of Wisconsin Bud Chumbley, M.D., Wisconsin Medical Society Timothy Crummy, M.D., Wisconsin Medical Society Matthew Stanford, Wisconsin Hospital Association

The following committees and council support the Fund's governance and typically meet each quarter:

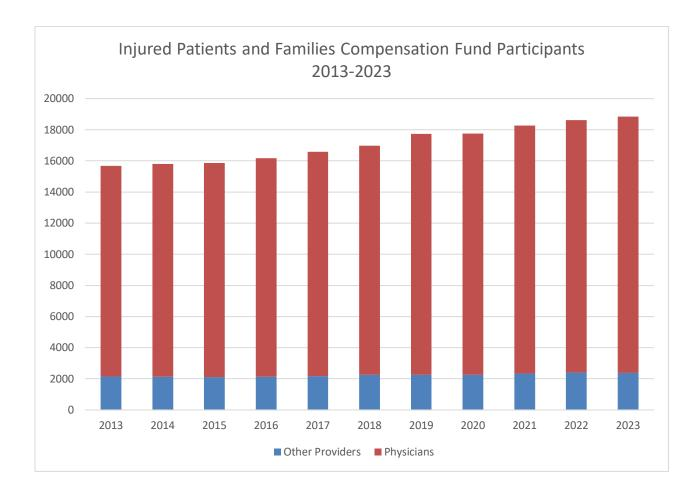
- Actuarial and Underwriting Committee
- Legal Committee
- Claims Committee
- Finance/Investment/Audit Committee
- Risk Management and Patient Safety Committee
- Peer Review Council

The Fund operates on a fiscal year basis: July 1 through June 30. Administrative costs, operating costs, and claim payments are funded through assessments on participating health care providers.

Fund Participants

As of June 30, 2023, there were a total of 18,836 Fund participants comprised of 152 hospitals with 15 affiliated nursing homes, 16,447 physicians, 1,003 nurse anesthetists, 18 hospital-owned or controlled entities, 62 ambulatory surgery centers, 1 cooperative, 11 partnerships, and 1,127 corporations actively participating in the Fund.

As of June 30, 2023, Fund participants consisted of 87 percent physicians, 6 percent corporations, and the remaining 7 percent included all other participants.



Claims Activity

From July 1, 1975, through June 30, 2023, the Fund was named in 6,442 claims filed. During this period, the Fund's total number of paid claims was 694, for total indemnity payments of \$961,535,685,86. Of the total number of claims in which the Fund has been named, 5641 claims have been closed with no indemnity payment.

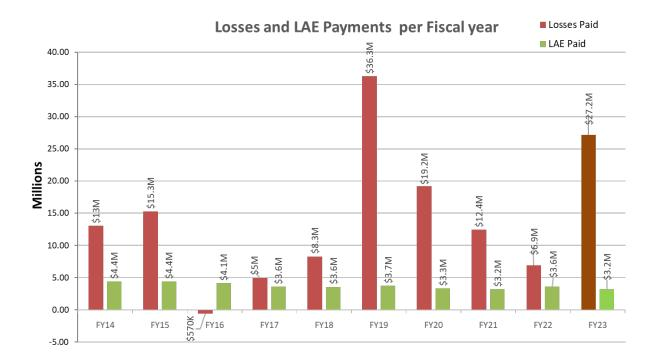
Board Committees

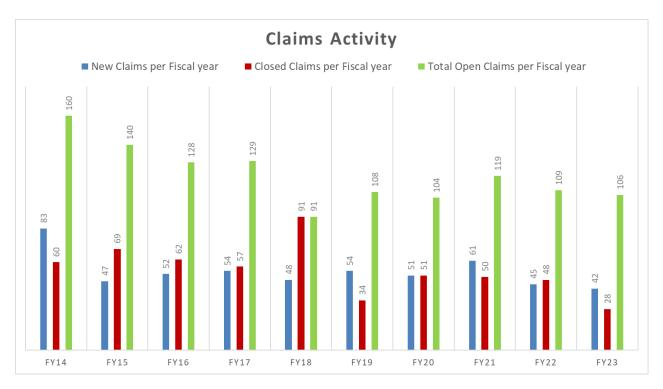
Actuarial and Underwriting Committee

The Actuarial and Underwriting Committee advises the Board on actuarial and underwriting issues. The Actuarial and Underwriting Committee worked with Pinnacle Actuarial Resources to establish the IPFCF surplus caps. The committee set the IPFCF surplus caps at 500% of the Risk Based Capital. Additionally, the committee assisted in the approval of the Fiscal Year 2023 IPFCF Premium Holiday. The committee agreed that the Premium Holiday would not jeopardize the solvency of the Fund and would provide aid to the medical systems and providers impacted by the COVID-19 pandemic.

Claims Committee

The Claims Committee is responsible for establishing claims policies and procedures for the Fund and the Wisconsin Health Care Liability Insurance Plan (Plan) and approving claims settlements.





Finance/Investment/Audit Committee

The Finance/Investment/Audit Committee's responsibilities include establishing, monitoring, and amending as necessary, the investment strategy for the Fund to ensure obligations are met. The committee periodically reviews investments for compliance with investment guidelines and evaluates cash flow liquidity needs. In addition, the committee oversees the financial reporting process. Responsibilities include the review of financial position and results, as well as correspondence with auditors concerning audit scope, accounting issues, internal controls, and management recommendations.

Legal Committee

The Legal Committee advises the Board on legal issues, including retroactive coverage requests, appeals, proposed statutory changes, administrative rule changes, and other issues that affect eligibility or Fund participation.

During fiscal year July 1, 2022, through June 30, 2023, the committee approved 8 requests for retroactive coverage and 3 requests for gap coverage replacement. No requests were denied.

Under guidelines set for expedited approval by the Board and Legal Committee, the Fund manager approved 0 requests for retroactive coverage and the WHCLIP manager approved 25 requests for retroactive coverage.

Peer Review Council

The Peer Review Council (Council) reviews physician claim records to determine whether a surcharge should be imposed against the Fund fee or Plan premium, if applicable. The surcharge is a percentage of a provider's Fund fee or Plan premium based on the number of closed medical liability claims reported and the aggregate amount paid for those claims.

During fiscal year July 1, 2022, through June 30, 2023, 82 claims paid reports were filed. These included 20 for physicians or nurse anesthetists, 44 for hospitals, nursing homes, corporations or clinics, and 18 for other types of providers. No providers were subject to a possible surcharge.

Since the inception of the Council in 1986, 67 providers have been subject to a possible surcharge.

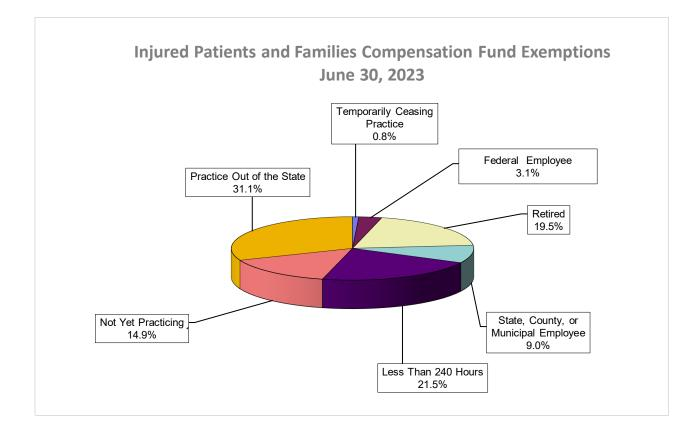
Risk Management and Patient Safety Committee

The purpose of the Risk Management and Patient Safety Committee is to reduce patient/claimant compensable injuries, reduce Fund losses and associated expenses, improve the general quality of medical care, and reduce the premiums of participating health care providers.

Other Fund Activities

The Fund continually monitors and updates the exemption status for providers that hold a license to practice in Wisconsin but for which a current exemption or certificate of insurance is not on file with the Fund. Providers that remain in noncompliance are referred to their respective licensing boards for appropriate enforcement action.

As of June 30, 2023, there are 21,271 licensed physicians and certified registered nurse anesthetists who have filed for exempt status.

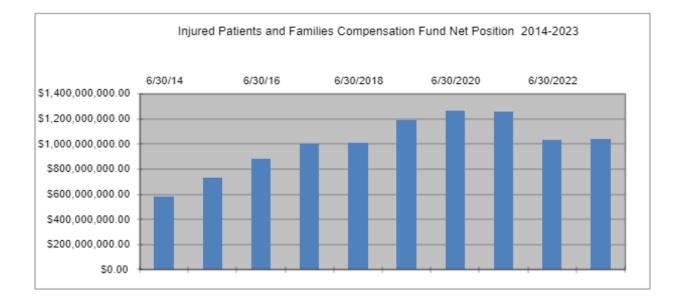


Financial Statistics

The Fund reports its financial operations on a July 1 to June 30, succeeding-year basis as a part of the State of Wisconsin Annual Comprehensive Financial Report (ACFR). A copy of the ACFR can be found at:

https://doa.wi.gov/budget/SCO/FY%202023%20ACFR%20Final.pdf

The Fund reported an unaudited net position of \$1,041,669,026 as of June 30, 2023.



The Fund's Investments are managed by the State of Wisconsin Investment Board (SWIB). Their Annual Report can be found here:

https://www.swib.state.wi.us/_files/ugd/69fc6d_5ccf53d453a340a5acfa798ed81c0011.pdf

Assessments and Panel Fees

The Board of Governors voted to continue the premium holiday for FY23. Mediation panel fees for physicians (excluding physicians in a residency program) were set at \$11.25 per physician and \$2.50 per occupied hospital bed

Operations

The Fund has seven employees: Fund Manager, Fund Accountant, Claims Manager, 2 Regulatory Specialists, Administrative Associate, and a Billing Specialist. The Fund contracts out for Actuarial services, Claims Adjusting services, Legal Counsel, Independent Auditing services, IT support and Investment Monitoring Services.

Vendor Name	Annual
Sofia Grace Lefeber Self Settled Special	7,601,950.70
USAA Annuity Services Corporation	5,398,049.30
Oracle America, Inc	3,870,313.38
Martin Law Office, SC. Trust Account	2,600,000.00
Wausau MedMal Mgt Services LLC	1,243,753.72
US Bank State of Wisconsin Investment Board	1,083,329.41
Murphy & Prachthauser Trust Account	670,254.90
Terry Bartowitz	595,643.05
Law Firm of Conway, Olejniczak	562,570.52
Emile Banks & Associates LLC	521,071.28
Corneille Law Group Llc	256,067.26
Bell, Moore & Richter S.C.	241,142.29
Coyne Schultz Becker & Bauer SC	231,404.03
Supreme Court	188,600.00
BMO Harris Bank N.A.	342,289.78
Clearwater Analytics LLC	136,180.42
Knowledge Services	132,904.00
Gutglass, Erickson, Larson	126,852.67
Nash Spindler Grimstad &	124,336.22
Gass Turek LLC	122,436.10
Borgelt Powell Peterson & Frauen, SC	105,751.03