# Combined Report of the Examination of Church Mutual Insurance Company, S.I. and its Property and Casualty Affiliates As of December 31, 2022

### **TABLE OF CONTENTS**

		PAGE
1. 1	INTRODUCTION	2
II. I	HISTORY AND PLAN OF OPERATION	4
III. I	MANAGEMENT AND CONTROL	10
IV.	AFFILIATED COMPANIES	13
V. I	REINSURANCE	17
VI. I	FINANCIAL DATA	25
VII. S	SUMMARY OF EXAMINATION RESULTS	35
VIII. (	CONCLUSION	37
IX. S	SUMMARY OF COMMENTS AND RECOMMENDATIONS	38
X. /	ACKNOWLEDGMENT	39
XI. S	SUBSEQUENT EVENTS	40
XII.	APPENDIX A: MANAGEMENT AND CONTROL	41
	CHURCH MUTUAL INSURANCE COMPANY, S.I.	41
	CM INDEMNITY INSURANCE COMPANY	42
	CM REGENT INSURANCE COMPANY	43
	CM SELECT INSURANCE COMPANY	44
	CM VANTAGE SPECIALTY INSURANCE COMPANY	46
XIII. <i>i</i>	APPENDIX B: FINANCIAL DATA	47
	CM INDEMNITY INSURANCE COMPANY	47
	CM REGENT INSURANCE COMPANY	49
	CM SELECT INSURANCE COMPANY	53
	CM VANITACE SPECIALTY INCUPANCE COMPANY	57



December 1, 2023

Honorable Nathan D. Houdek Commissioner of Insurance State of Wisconsin 125 South Webster Street Madison, Wisconsin 53703

#### Commissioner:

In accordance with your instructions, a compliance examination has been made of the affairs and financial condition of the following Wisconsin-domiciled, multi-state property and casualty insurance companies, hereinafter referred to as the Church Mutual Group, or Group:

CHURCH MUTUAL INSURANCE COMPANY, S.I.
CM INDEMNITY INSURANCE COMPANY
CM SELECT INSURANCE COMPANY
CM REGENT INSURANCE COMPANY
Merrill, Wisconsin

CM VANTAGE SPECIALTY INSURANCE COMPANY Madison, Wisconsin

and this report is respectfully submitted.

#### I. INTRODUCTION

The previous examination of the Church Mutual Group was conducted in 2018 as of December 31, 2017. The current examination covered the intervening period ending December 31, 2022, and included a review of such subsequent transactions as deemed necessary to complete the examination.

04-4-

The examination of the Group included the following companies:

Company	State
Church Mutual Insurance Company, S.I. (CMICSI) CM Indemnity Insurance Company (CMI) CM Regent Insurance Company (CMR) CM Select Insurance Company (CMS) CM Vantage Specialty Insurance Company (CMV)	Wisconsin Wisconsin Wisconsin Wisconsin Wisconsin

The examination was conducted using a risk-focused approach in accordance with the National Association of Insurance Commissioners (NAIC) *Financial Condition Examiners Handbook*. This approach sets forth guidance for planning and performing the examination of an insurance company to evaluate the financial condition, assess corporate governance, identify current and prospective risks (including those that might materially affect the financial condition, either currently or prospectively), and evaluate system controls and procedures used to mitigate those risks.

All accounts and activities of the companies in the Group were considered in accordance with the risk-focused examination process. This may include assessing significant estimates made by management and evaluating management's compliance with statutory accounting principles, annual statement instructions, and Wisconsin laws and regulations. The examination does not attest to the fair presentation of the financial statements included herein. If during the examination an adjustment is identified, the impact of such adjustment will be documented separately at the end of the "Financial Data" section in the area captioned "Reconciliation of Surplus per Examination."

Emphasis was placed on those areas of the Group's operations accorded a high priority by the examiner-in-charge when planning the examination. Special attention was given to the action taken by the Group to satisfy the recommendations and comments made in the previous examination report.

The Group is annually audited by an independent public accounting firm as prescribed by s. Ins 50.05, Wis. Adm. Code. An integral part of this compliance examination was the review of the

independent accountant's work papers. Based on the results of the review of these work papers, alternative or additional examination steps deemed necessary for the completion of this examination were performed. The examination work papers contain documentation concerning the alternative or additional examination steps performed during the examination.

#### **Independent Actuary's Review**

An independent actuarial firm was engaged under a contract with the Office of the Commissioner of Insurance. The actuary reviewed the adequacy of the company's loss and loss adjustment expense reserves. The actuary also reviewed the reasonableness of the company's pricing practices. The actuary's results were reported to the examiner-in-charge. As deemed appropriate, reference is made in this report to the actuary's conclusion.

#### **II. HISTORY AND PLAN OF OPERATION**

Church Mutual Insurance Company, S.I. was organized in 1897 as the Wisconsin Church Mutual Fire Insurance Association. The company was founded for the purpose of providing insurance under the mutual plan to any church, church society, or pastor of one of the synods constituting the Evangelical Lutheran Synodical Conference, or the Norwegian Evangelical Church of America. In 1947, the name of the company was changed to the Wisconsin Church Mutual Fire Insurance Company, and the company began providing insurance coverage to religious organizations of all denominations. In 1952 the name was changed to Church Mutual Insurance Company (CMIC). In 1954, through the formation of Church Mutual Agency Inc., the company began providing insurance solutions to customers outside the religious market. Effective January 1, 2020, CMIC converted into a stock insurance company owned by a newly formed mutual insurance holding company and changed its name to Church Mutual Insurance Company, S.I.

CMICSI formed the subsidiaries, CM Vantage Specialty Insurance Company, and CM Select Insurance Company, in 2015 and 2017, respectively. CMV is an excess and surplus lines stock insurance company, formed to provide the Group with operating flexibility and efficiencies, and earnings diversification. CMS is a stock property and casualty insurance company which sells commercial multiple peril business policies directly to consumers. As described in the Subsequent Events section of this report, CMS was sold by the Group in October of 2023.

CMICSI acquired 100% of School Boards Insurance Company of Pennsylvania, Inc. (SBIC) and School Claims Services, LLC (SCS) on June 1, 2016. The names of both SBIC and SCS were changed in 2016 to CM Regent Insurance Company and CM Regent LLC, respectively. CMR is a stock property and casualty insurance company which was domiciled in the State of Pennsylvania until December 31, 2022. CM Regent LLC is a limited liability company organized under the laws of Pennsylvania; it performed insurance services for the Group. Effective December 31, 2022, CMR was redomiciled to Wisconsin. In 2018 CMICSI acquired 100% interest in American Sterling Insurance Company (ASIC), a liquidated company domiciled in California. In 2019, ASIC was redomiciled to Wisconsin and the name was changed to CM Indemnity Insurance Company.

Effective January 1, 2020, the Group's corporate structure was reorganized as a mutual insurance holding company. As part of the reorganization, Church Mutual Insurance Company formed two new holding company entities: a mutual holding company, Church Mutual Holding Company, Inc., and a holding company, CM Companies, Inc. CMIC converted to a stock insurer, changed its name to Church Mutual Insurance Company, S.I., and issued five million shares of \$1 par common stock to CMHC. Existing and future mutual policyholders' membership interests in CMIC were replaced with membership interests in CMHC. CMICSI transferred 100% of its shares in CMV, CMR, CMS, and CMI to CMHC. It also transferred 100% of its shares in CMIC Specialty Services, Inc., and 100% of its membership interests in CM Regent, LLC to CM Companies, Inc.

CMICSI is the leading insurer of religious organizations of all denominations. The Group also insures nonprofit and human services organizations, public and private K-12 schools, colleges and universities, senior living facilities, and secular and non-secular camps, sports, and outdoor recreation facilities throughout the United States. The major products are marketed through two distinct channels: a direct writers' sales force and a network of independent agents and brokers.

### **Church Mutual Insurance Company S.I.**

In 2022, Church Mutual Insurance Company S.I. wrote direct premium in the following states:

Texas	\$ 129,861,733	12.4%
California	100,810,131	9.7
New York	89,365,172	8.6
Illinois	42,225,214	4.0
Pennsylvania	39,912,364	3.8
Georgia	39,675,114	3.8
North Carolina	33,654,592	3.2
Wisconsin	31,150,392	3.0
Florida	30,174,105	2.9
All others	507,594,573	48.6
Total	\$1,044,423,390	100.0%

CMICSI is licensed in all 50 states and the District of Columbia and wrote business in all 50 states and the District of Columbia in 2022. The major products marketed by the company include commercial multiple peril, worker's compensation, commercial auto liability, and other liability.

#### **CM Indemnity Insurance Company**

CM Indemnity Insurance Company has not started writing any business after it was acquired by the Group in 2018. The company is currently licensed in California, Colorado, Georgia, Louisiana, Missouri, North Carolina, Tennessee, Texas, Washington, and Wisconsin.

#### **CM Regent Insurance Company**

In 2022, CM Regent Insurance Company wrote direct premium in the following states:

Pennsylvania	\$64,760,212	90.3%
Wisconsin	5,211,011	7.3
Kentucky	900,371	1.3
Georgia	675,452	0.9
Indiana	80,803	0.1
Minnesota	53,508	0.1
Total	<u>\$71,681,357</u>	<u>100.0</u> %

The company is licensed in 48 states and the District of Columbia and wrote business in six states in 2022. The major products marketed by the company include commercial multiple peril, worker's compensation, other liability, and commercial auto liability. CMR primarily writes in Pennsylvania at this time and focuses on providing a variety of insurance products to members of the Pennsylvania School Boards Association.

#### **CM Select Insurance Company**

In 2022, CM Select Insurance Company wrote direct premium in the following states:

Texas	\$ 3,268,597	23.6%
North Carolina	728,528	5.3
Tennessee	680,836	4.9
Michigan	656,357	4.7
Arkansas	602,485	4.3
Georgia	574,820	4.1
Missouri	567,440	4.1
Pennsylvania	567,074	4.1
All others	6,216,739	44.8
Total	<u>\$13,862,876</u>	<u>100.0</u> %

The company is licensed in 48 states and the District of Columbia and wrote business in 46 states and the District of Columbia in 2022. CMS operates as a commercial property and casualty insurance company, writing business owner's policy products for direct distribution to non-secular

organizations such as food banks, hospice centers, rehabilitation facilities, and camps. The major products marketed by the company include commercial multiple peril and commercial auto liability.

#### **CM Vantage Specialty Insurance Company**

In 2022, CM Vantage Specialty Insurance Company wrote direct premium in the following states:

California	\$ 24,379,710	20.8%
Washington	14,337,702	12.2
Florida	11,186,947	9.5
Texas	7,927,941	6.8
Texas	7,927,941	6.8
New York	7,867,308	6.7
Colorado	5,123,388	4.4
Arizona	4,518,866	3.9
All others	42,117,559	<u>35.9</u>
Total	\$117,459,42 <u>1</u>	<u>100.0</u> %

The company is an approved or eligible surplus lines writer in all 50 states and the District of Columbia and wrote business in all 50 states and the District of Columbia in 2022. CMV writes excess and surplus (E&S) lines coverage business through licensed surplus lines brokers in the market segments compatible with the religious institutional marketplace. The major products marketed by the company include other liability, allied lines, and medical professional liability.

The following table is a summary of the net insurance premiums written by the Group in 2022. CMICSI assumes 100% of the business of all its subsidiaries on a quota share basis. As such, substantially all the Group net results ultimately reside with CMICSI.

Line of Business	Direct Premium	Reinsurance Assumed	Reinsurance Ceded	Net Premium
Fire Allied lines Multiple Peril crop Private crop Farmowners multiple	\$ 1,374,501 8,380,119 53,110,036 4,044,504	\$ 297,176 28,973,902	\$ 50,211 1,522,386 53,110,036 4,044,504	\$ 1,621,466 35,831,635 0 0
peril		(9,830)		(9,830)
Homeowners multiple peril	4,140	3,203,523		3,207,663
Commercial multiple peril (non-liability	.,	5,=55,5=5		5,_5,,555
portion) Commercial multiple peril (liability	511,832,829	35,541,419	110,920,032	436,454,217
portion) Inland marine Medical professional	156,132,621 716,503	10,298,828	11,630,452 76,153	154,800,997 640,350
liability - occurrence Medical professional liability - claims	8,637,513	10,036,130	397,981	18,275,662
made Worker's	13,010,794	3,460,827	605,333	15,866,288
compensation Other liability –	164,286,686	11,829,240	7,453,815	168,662,111
occurrence	35,271,981	68,106,808	1,718,853	101,659,935
Other liability – claims made Commercial auto no- fault (personal	3,813,878	8,081,988	163,428	11,732,438
injury) Other commercial	2,254,272	266,080	191,768	2,328,584
auto liability Commercial auto	62,288,152	4,722,808	2,632,250	64,378,711
physical damage Burglary and theft Reinsurance –	19,248,213 16,649	1,239,058	1,448,988 3,206	19,038,283 13,443
non-proportional assumed property Reinsurance – non-proportional		7,901,055		7,901,055
assumed liability		<u>13,556,883</u>		<u>13,556,883</u>
Total All Lines	\$1,044,423,390	<u>\$207,505,893</u>	<u>\$195,969,395</u>	<u>\$1,055,959,889</u>

Church Mutual Group distributes its business through two distinct channels - a direct writers' sales force and a network of independent agents and brokers. A Division Manager is responsible for the production of business in assigned states through home-based employee Regional Representatives.

The Direct Sales business unit is supported by 67 Account Manager (AM) territories. The Group's AMs provide on-site service to Church Mutual Group policyholders. The Group's direct system is supported by a service team which includes Service Representatives.

The Group's Broker/Specialty Markets business unit distributes products through active contracted agencies in select states (California, Nevada, Hawaii, and Montana) as well as independent agents and brokers. Through December 31, 2022, the Group has business written with 231 brokers or independent agents.

#### III. MANAGEMENT AND CONTROL

#### **Board of Directors**

The board of directors of CMHC, the ultimate parent of the Group, consists of 11 members. There are three classes of directors, and each class is elected by CMHC members annually to serve a three-year term. Officers are elected at the board's annual meeting. Members of the company's board of directors may also be members of other boards of directors in the holding company group.

Currently, the board of directors consists of the following persons:

Name	Principal Occupation	Term Expires
Rhonda S. Brandon Durham, North Carolina	SVP & Chief Human Resources Officer Duke University Health System	2026
Michael Concannon III Madison, Connecticut	Founder & Principal Wellwood Advisors, LLC	2024
Judith P. Greffin Oak Park, Illinois	Retired	2025
Allen L. Leverett Shorewood, Wisconsin	Retired	2025
Marsha A. Lindsay Monona, Wisconsin	Founder & Chief Executive Officer Lindsay Foresight & Stratagem, LLC	2024
Alan S. Ogilvie Fitchburg, Wisconsin	President Church Mutual Group	2024
Richard V. Poirier Lac du Flambeau, Wisconsin	Chief Executive Officer Church Mutual Group	2024
Gregory A. Smith Fox Point, Wisconsin	Professor of Practice and Executive-in- Residence UW Milwaukee Lubar School of Business	2024
Adam L. Stanley Austin, Texas	Non-profit Advisor & Real Estate Investor	2026
Lori A. Weyers Appleton, Wisconsin	Retired	2025
John (Jay) B. Williams Milwaukee, Wisconsin	Self-Employed/Retired	2026

#### Officers of the Company

The officers serving at the time of this examination are as follows:

Name Office

Richard V. Poirier\* Chief Executive Officer

Alan S. Ogilvie President Michael M. Smith Senior Vice President - Secretary & General

Douglas D. Sippel Assistant Vice President – Treasurer & Corporate

Controller

Kurtis L. Brandau Vice President – Underwriting Operations Assistant Corporate Secretary & Senior Paralegal Cynthia M. Brandt Senior Vice President - Chief Financial Officer Dwayne A. Gantz

Rebecca A. Hudzik-Presson Vice President - Chief Claims Officer Craig S. Huss Vice President - Chief Information Officer

Dean J. Jarnow Vice President – Strategic Resource Management Vice President - Asst. General Counsel & Chief Dawn R. Lemke

Regulatory Officer

Stephanie I. Lynn Vice President – ERM & Chief Risk Officer Vice President - Religious Markets Underwriting Peter J. Mahler

Scott M. Names Senior Vice President - Shared Services Randall W. Oja

Vice President - Chief Actuary

Senior Vice President - Sales & Customer

Experience

President-Subsidiaries, & Chief Underwriting Officer

Vice President - Innovation & Data Vice President – Broker Distribution

Senior Vice President – Chief People Officer Vice President - Chief Diversity Officer

#### **Committees of the Board**

Kevin D. Root

Guy A. Russ Janet L. Selnes

John R. Tribble

Pamela J. Rushing

Pamela W. Stampen

CMHC's bylaws allow for the formation of certain committees by the board of directors. The committees at the time of the examination are listed below:

#### **Executive Committee**

Richard V. Poirier, Chair Alan S. Ogilvie Gregory A. Smith Jay B. Williams

#### **Risk Management Committee**

Judith P. Greffin, Chair Rhonda S. Brandon Michael Concannon, III Richard V. Poirier Gregory A. Smith

#### **Audit Committee**

Gregory A. Smith, Chair Allen L. Leverett Marsha A. Lindsay Adam L. Stanley Lori A. Weyers

#### **Capital Investments Committee**

Marsha A. Lindsay, Chair Judith P. Greffin Allen L. Leverett Adam L. Stanley

Richard V. Poirier is set to retire on 12/31/2023, and the listed President Alan S. Ogilvie will assume the CEO Position starting on January 1, 2024.

## **Human Capital Committee**

Lori A. Weyers, Chair Rhonda S. Brandon Michael Concannon, III Gregory A. Smith Jay B. Williams

# **Investment Sub-Committee**

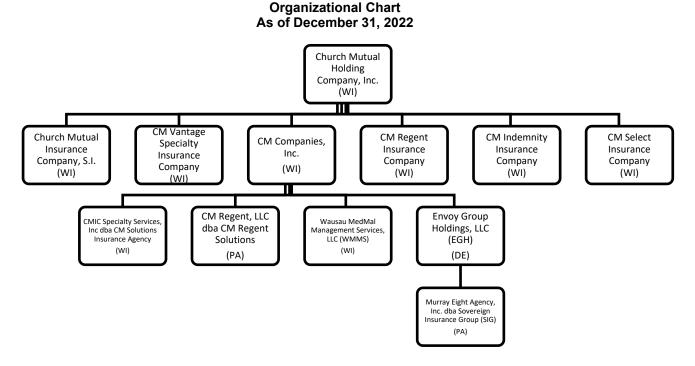
Judith P. Greffin, Chair Alan S. Ogilvie Richard V. Poirier Gregory A. Smith

#### **Nomination/Governance Committee**

Allen L. Leverett, Chair Marsha A. Lindsay Gregory A. Smith

#### **IV. AFFILIATED COMPANIES**

CMICSI and its affiliates are members of a holding company system. The ultimate parent of the Group is CMHC, which directly owns all five insurance companies. The organizational chart below depicts the relationships among the affiliates in the group. A brief description of the significant affiliates follows the organizational chart.



#### **CM Indemnity Insurance Company**

CM Indemnity Insurance Company is a wholly owned stock insurance subsidiary of Church Mutual Holding Company, Inc. It was purchased in 2018 as a liquidated shell company domiciled in California. The company was redomiciled in 2019 to Wisconsin and has not written any business to date. As of December 31, 2022, the audited financial statements of CMI reported assets of \$21,423,000, liabilities of \$77,000, and capital and surplus of \$21,346,000. Operations for 2022 produced a net income of \$288,000.

#### **CM Regent Insurance Company**

CM Regent Insurance Company is a wholly owned stock insurance subsidiary of Church

Mutual Holding Company, Inc. Church Mutual Group acquired CMR on June 1, 2016, from the

Pennsylvania School Boards Association Insurance Trust, a Business Trust, organized under the laws of

the State of Pennsylvania. CMR provides a variety of insurance products to Association member school boards, including worker's compensation, property and casualty, and general liability coverage. CMR redomiciled to Wisconsin as of December 31, 2022. As of December 31, 2022, the audited statutory financial statements of CM Regent Insurance Company reported assets of \$146,499,000, liabilities of \$24,091,000, and capital and surplus of \$122,408,000. Operations for 2022 produced a net income of \$5,160,000.

#### CM Regent, LLC

CM Regent, LLC provides various claims and administrative related services to the Group. As of December 31, 2022, the audited financial statements of CM Regent, LLC reported assets of \$20,626,000, liabilities of \$7,573,000, and member's equity of \$13,053,000. Operations for 2022 produced a net income of \$1,649,000. The company was acquired in 2016 and was previously known as School Claims Services, LLC.

#### **CM Select Insurance Company**

CM Select Insurance Company is a wholly owned stock insurance subsidiary of Church Mutual Holding Company Inc. It was incorporated on May 4, 2017, under the laws of the State of Wisconsin and began writing business in 2018. It provides businessowners policies directly to customers. As of December 31, 2022, the audited statutory financial statements of CMS reported assets of \$27,155,000, liabilities of \$5,378,000, and capital and surplus of \$21,777,000. Operations for 2022 produced a net income of \$314,000.

#### **CMIC Specialty Services, Inc.**

CMIC Specialty Services, Inc., was organized as an insurance agency in 2005 to obtain and maintain agency licenses in the states in which CMICSI does business and placing business with other insurers on lines of business which Church Mutual Group was unwilling or not licensed to write, such as fidelity and surety bond insurance, liquor liability insurance, and group travel accident insurance. As of December 31, 2022, CMIC Specialty Services, Inc., reported assets of \$818,000, liabilities of \$392,000, and equity of \$426,000. Operations for 2022 produced a net income of \$102,000.

#### **CM Vantage Specialty Insurance Company**

CM Vantage Specialty Insurance Company is a wholly owned stock insurance subsidiary of Church Mutual Holding Company Inc. It was incorporated on November 12, 2015, under the laws of the State of Wisconsin. CMV commenced operations in 2016 providing property and liability lines of insurance in the surplus lines market. As of December 31, 2022, the audited statutory financial statements of CM Vantage Specialty Insurance Company reported assets of \$86,373,000, liabilities of \$29,213,000, and capital and surplus of \$57,160,000. Operations for 2022 produced a net income of \$746,000.

#### **Envoy Group Holdings, LLC**

In December 2021, CMHC formed Envoy Group Holdings, LLC (EGH), an intermediary holding company created to facilitate the acquisition of Murray Eight Agency, Inc. (MEA). EGH owns 75% of MEA; the remaining 25% is held by three individuals. As of December 31, 2022, the audited financial statements of Envoy Group Holdings, LLC reported assets of \$45,966,000, liabilities of \$0, and member's equity of \$45,966,000. Operations for 2022 produced a net loss of \$2,811,000.

#### **Murray Eight Agency, Inc**

Envoy Group Holdings, LLC acquired majority interest in Murray Eight Agency in December 2021. MEA conducts business as Sovereign Insurance Group. MEA is a Pennsylvania corporation and specializes in niche-focused commercial property and casualty insurance, including nonprofits, houses of worship, education, cultural institutions, and middle market commercial products. As of December 31, 2022, the audited financial statements of Murray Eight Agency, Inc. reported assets of \$13,027,000, liabilities of \$4,662,000, and member's equity of \$8,365,000. Operations for 2022 produced a net income of \$2,090,000.

#### Wausau MedMal Management Services, LLC.

Wausau MedMal Management Services, LLC (Wausau MedMal) was acquired on December 31, 2021. It provides services for the Wisconsin Injured Patients and Families Compensation Fund and the Wisconsin Health Care Liability Insurance Plan. As of December 31, 2022, the audited financial statements of Wausau MedMal reported assets of \$2,205,000, liabilities of \$636,000, and member's equity of \$1,569,000. Operations for 2022 produced a net income of \$606,000.

#### **Agreements with Affiliates**

#### **Services Agreement**

The amended and restated services agreement<sup>†</sup> between CMHC and all its subsidiaries, originally dated August 16, 2016, and most recently amended by Amendment No. 6 effective October 1, 2023, covers general and administrative services to be provided by the companies to one another and establishes the cost allocation methods and procedures for allocation of expenses related to those services.

#### **Tax Sharing Agreement**

The amended and restated tax sharing agreement<sup>‡</sup> between CMHC and its subsidiaries, originally dated June 1, 2016, and most recently amended by Amendment No. 7 from October 1, 2023, provides that the federal tax liability determined at the end of the taxable year of any individual member of the affiliated group shall not be more than it would have paid if it had filed on a separate return basis. Intercompany tax balances are settled with payments made within 30 days of the filing of the affiliated group's return, and refunds are paid within 30 days after the requested receipt of a tax refund.

#### **Capital Maintenance Agreement**

The capital maintenance agreement§ was entered into between CMICISI and CMS on May 31, 2018. This agreement ensures that CM Select's surplus is adequate to produce a Risk-Based Capital level at or above 350% as calculated based on the most recent year-end annual financial statements.

<sup>&</sup>lt;sup>†</sup> CMS was removed from those agreements following its sale in 2023.

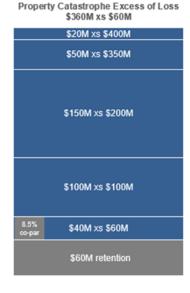
<sup>&</sup>lt;sup>‡</sup> CMS was removed from those agreements following its sale in 2023.


<sup>§</sup>This agreement has been terminated following the sale of CMS in 2023.

#### V. REINSURANCE

The Group's reinsurance portfolio and strategy at the time of the examination are described below. A list of the companies that have a significant amount of reinsurance in force at the time of the examination follows. The contracts contained the proper insolvency provisions.

\$30M xs \$20M
\$10M xs \$10M
\$55M xs \$5M
\$2M xs \$3M





#### **Nonaffiliated Ceding Contracts**

1. Type: Property Per Risk Excess of Loss Reinsurance Contract

Reinsured: All the five insurance entities of the Group (CMICSI, CMV, CMR, CMS,

and CMI).

Reinsurer: The reinsurers, and their respective participation by layer, include the

following. Only reinsurers who are allocated at least 5% of a single layer

are listed individually.

Subscribing Reinsurer	Layer 1	Layer 2	Layer 3	Layer 4
Accident Fund Ins. Co of America	5.0%	2.0%	1.0%	0.0%
Arch Reins. Co.	0.0	0.0	0.0	12.25
Convex Ins. UK Ltd.	0.0	0.0	10.0	10.0
General Reins. Corp.	10.0	10.0	10.0	10.0
Hannover Ruck SE	18.0	20.0	18.0	18.0
Munich Reins. America, Inc.	6.0	6.0	8.0	0.0
Odyssey Reins. Co.	2.5	2.5	2.5	5.0
Partner Reins. Co. of the U.S.	0.0	5.0	0.0	0.0
R+V Versicherung AG	12.0	12.0	13.5	12.0
Renaissance Re, U.S Inc.	7.5	10.5	0.0	0.0
SCOR Reins. Co.	8.0	11.0	9.5	0.0
TOA Reins. Co of America	10.0	5.0	0.0	0.0
Underwriters at Lloyd's, London	0.0	7.5	11.0	11.0
All Other Subscribing Reinsurers	13.5	7.0	6.0	6.0
Total Subscribing Reinsurers	100.0%	100.0%	100.0%	100.0%

Scope: Policies classified by the Group as Property business, in force at the

inception of this Contract, or written or renewed during the term of this

Contract by or on behalf of the Group.

Terrorism coverage is included with an aggregate coverage limit

indicated below.

Retention: Retention is \$3.0 million for the first excess layer, \$5.0 million for the

second excess layer, \$10.0 million for the third excess layer and \$20.0

million for the fourth excess layer.

Coverage (in Millions):

	Layer 1	Layer 2	Layer 3	<u>Layer 4</u>
Limit per Risk per Loss Occurrence*	\$2.0	\$ 5.0	\$10.0	\$30.0
Limit per Loss Occurrence for All Risks Term Limit for All Act(s) of	6.0	10.0	20.0	30.0
Term Limit for All Act(s) of Term Limits for All Loss	6.0	10.0	20.0	60.0
Occurrences	N/A	40.0	30.0	90.0

Effective Date: July 1, 2023, through July 1, 2024

Termination: The Group may terminate this agreement at any time by giving written

notice in the event of circumstances listed in the Special Termination and Funding article. The Group may elect to terminate on either a run-off or cut-off basis subject to notice to the reinsurer of intent prior to the

termination date.

2. Type: Property Facultative Agreement of Reinsurance

Reinsured: CMICSI, and CMR.

Reinsurer: Arch Reinsurance Company and General Reinsurance Company are

subscribing to reinsurers with 55% and 45% participation, respectfully.

Scope: Policies classified by the Company as Property business

Retention: \$50 million

Coverage: The limit of liability is \$50 million. Liability for all risks involved in terrorism

occurrences during each annual term will not exceed \$50 million.

Effective Date: July 1, 2023, through July 1, 2024

Termination: Either party may terminate this agreement by giving the other party 90

days' prior written and certified notice. CMICSI and CMR may elect to terminate on either a run-off or cut-off basis subject to notice to the

reinsurer of intent prior to the termination date.

3. Type: Property Catastrophe Excess of Loss Reinsurance Contract

Reinsured: All the five insurance entities of the Group (CMICSI, CMV, CMR, CMS,

and CMI).

Reinsurer: The reinsurers, and their respective participation by layer, include the

following. Only reinsurers who are allocated at least 5% of a single layer

are listed individually.

Subscribing Reinsurer	Layer 1	Layer 2	Layer 3	Layer 4	Layer 5	Drop-Down
Convex Ins. UK Ltd	5.0%	2.5%	0.0%	0.0%	0.0%	0.0%
DaVinci Reins.	6.0	0.0	0.0	0.0	0.0	0.0
Everest Reins. Co.	17.0	15.0	15.0	15.0	5.0	10.0
General Reins. Corp.	7.5	7.5	7.5	7.5	0.0	0.0
Hannover Re						
(Bermuda) Ltd.	0.0	3.0	5.0	5.0	0.0	0.0
Hannover Rück SE	0.0	5.0	3.0	0.0	0.0	0.0
HCC International	0.0	0.0	0.0	30.0	50.0	0.0
Lumen Re	0.0	4.5	5.0	0.0	0.0	0.0
Odyssey Reins. Co.	5.0	2.0	2.0	2.0	0.0	0.0
Partner Reins. Co. Ltd.	5.0	5.0	5.0	5.0	0.0	0.0
R+V Versicherung AG	10.0	6.5	5.0	5.0	0.0	0.0
Underwriters at Lloyd's,						
London	20.75	23.0	28.25	26.5	50.0	7.75
All Other Subscribing						
Reinsurers	15.25	26.0	24.25	14.0	0.0	3.5
T						
Total Subscribing Reinsurers	91.5%	100.0%	100.0%	100.0%	100.0%	21.25%
Remodelers	31.370	100.070	100.070	100.070	100.070	21.2370

Scope: Property coverage, including automobile physical damage and excluding

collision

Retention: Retention is \$60 million for the first excess layer, \$100 million for the

second excess layer, \$200 million for the third excess layer, \$350 million for the fourth excess layer and \$400 million for the fifth excess layer. A second event drop down layer has a retention of \$30 million. This layer

was placed at 21.25%.

Coverage (in Millions):

	<u>Layer 1</u>	Layer 2	Layer 3	Layer 4	<u>Layer 5</u>	Drop-Down
Limit per Risk per Loss Occurrence Term Limit for All	\$40	\$100	\$150	\$50	\$20	\$30
Loss Occurrences	80	200	300	50	20	60

Effective Date: July 1, 2023, through July 1, 2024

Termination: The Group may terminate this agreement at any time by giving written

notice in the event of circumstances listed in the Special Termination and Funding article. The Group may elect to terminate on either a run-off or cut-off basis subject to notice to the reinsurer of intent prior to the

termination date.

4. Type: Casualty Excess of Loss Reinsurance Contract

Reinsured: All the five insurance entities of the Group (CMICSI, CMV, CMR, CMS,

and CMI).

Reinsurer: The reinsurers, and their respective participation by layer, including the

following:

Subscribing Reinsurers	Layer 1	Layer 2	Layer 3	Layer 4	CAT Layer
Hannover Ruck SE	40.0%	40.0%	30.0%	20.0%	0.0
Korean Reins, Co.	5.0	5.0	5.0	5.0	5.0

Subscribing	Layer 1	Layer 2	Layer 3	Layer 4	CAT Layer
<u>Reinsurers</u> Mutual Re	7.5	6.5	0.0	0.0	0.0
Munich Reins. America, Inc.	3.0	10.0	10.0	10.0	17.0
Partner Reins. Co. of					
the U.S.	20.0	10.0	0.0	0.0	0.0
SCOR Reins. Co.	5.5	9.5	5.0	5.0	0.0
Renaissance Re, U.S.	9.0	11.5	0.0	0.0	0.0
Inc TOA Reins. Co of	9.0	11.5	0.0	0.0	0.0
America	10.0	7.5	0.0	0.0	0.0
Markel Global Reins. Co.	0.0	0.0	0.0	0.0	2.0
Convex Insurance UK	0.0	0.0	0.0	0.0	2.0
Limited	0.0	0.0	7.5	6.5	0.0
XL Re Europe SE	0.0	0.0	5.0	10.0	8.75
Underwriters at					
Lloyd's, London	0.0	0.0	37.5	43.5	67.25
Total Subscribing	400.00/	400.00/	400.00/	400.00/	400.00/
Reinsurers	100.0%	100.0%	100.0%	100.0%	100.0%

Scope: The first, second, third, and fourth excess layers include casualty

coverage, including worker's' compensation and employer's liability coverage. The catastrophe (CAT) excess layers include worker's

compensation and employer's liability coverage only.

Retention: Retention is \$2 million for the first excess layer, \$6 million for the second

excess layer, \$12 million for the third excess layer, \$22 million for the fourth excess layer and \$42 million for the catastrophe excess layer.

Coverage (in Millions):

	<u>Layer 1</u>	<u>Layer 2</u>	<u>Layer 3</u>	<u>Layer 4</u>	<u>CAT</u> <u>Layer</u>
Limit per Risk per Loss Occurrence	\$4.0	\$6.0	\$10.0	\$20.0	\$15.0
Term Limit for All	<b>Φ4.</b> 0	\$6.0	\$10.0	φ20.0	\$15.0
Acts of Terrorism Term Limit for All	8.0	12.0	10.0	20.0	15.0
Loss Occurrences	N/A	36.0	40.0	40.0	30.0

Effective Date: July 1, 2023, through July 1, 2024

Termination: The Group may terminate this agreement at any time by giving written

notice in the event of circumstances listed in the Special Termination and Funding article. The Group may elect to terminate on either a run-off or cut-off basis subject to notice to the reinsurer of intent prior to the

termination date.

5. Type: Multiple Line Reinsurance Agreement

Equipment Breakdown and Identity Recovery

Reinsured: All the five insurance entities of the Group (CMICSI, CMV, CMR, CMS,

and CMI).

Reinsurer: Hartford Steam Boiler Inspection and Insurance Company

Scope: Equipment breakdown liability as respects accidents and electronic

circuitry impairments

Losses covered under Identity Recovery

Retention: None

Coverage: Equipment: 100% coverage subject to a maximum of \$150 million for any

one covered accident and/or electronic circuitry impairment.

Identity: 100% coverage subject to a maximum of \$15 million annual

aggregate per identity recovery insured.

Effective Date: January 1, 2018, until termination

Termination: Either party may terminate the agreement by giving the other party 90

days' prior written notice.

6. Type: Cyber Liability Quota Share Reinsurance Contract

Reinsured: All the five insurance entities of the Group (CMICSI, CMV, CMR, CMS,

and CMI).

Reinsurer: Beazley Syndicates 623 and 2623

Scope: Cyber liability and data breach business

Retention: None

Coverage: The Cyber Liability Policy coverage limit is \$1 million in aggregate.

The Data Breach Policy coverage limit is \$250 thousand in aggregate.

Effective Date: November 1, 2022, to October 31, 2023

Termination: Either party may terminate the agreement by giving the other party 90

days' prior written notice.

7. Type: Multiple Peril Crop Insurance and Crop Hail

Multi-Year Quota Share Reinsurance

Reinsured: CMICSI

Reinsurer: The brokered reinsurers are Starstone National Insurance Company at

57%, Validus Reinsurance at 16%, Toa Reinsurance Company of America (TRCA) at 12.5%, Arch Reinsurance Company at 7%, American

Agricultural Insurance Company at 5.5% and Catlin Re at 2%.

Scope: Multiple Peril Crop Insurance (MPCI) and Crop Hail business

Retention: None

Coverage: 100% coverage with no indicated limits

Effective Date: MPCI: January 1, 2023, until the close of the 2023 FCIC Reinsurance

Year

Crop Hail: January 1, 2022, until December 31, 2024

The reinsurers are liable for all losses for business written during the

term upon expiration of the contract.

Termination: CMICSI may terminate this agreement by giving the reinsurer 15 days'

prior written notice in the event of circumstances listed in the Special

Funding and Termination article. CMICSI may elect to terminate on a cut-off basis subject to notice to the reinsurer of intent prior to the

termination date.

8. Type: PSBA Property Excess of Loss

Reinsured: CMR

Reinsurer: National Union Fire Insurance Company of Pittsburgh, PA

Scope: Certificates issued under the Property Master Policy issued to the

Pennsylvania School Boards Association (PSBA) Insurance Trust by the Company, including but not limited to Fire, Allied Lines, Inland Marine, Crime, or Commercial Multiple Peril (Property coverages), in force at the inception of this Contract, or written or renewed during the term of this

Contract by or on behalf of the Company.

Retention: \$50 million

Coverage: The limit of liability is \$100 million. Liability for all risks involved in

terrorism occurrences during each annual term will not exceed \$100

million.

Effective Date: July 1, 2023, through July 1, 2024

Termination: CMR may terminate this agreement at any time by giving written notice

in the event of circumstances listed in the Special Termination and Funding article. CMR may elect to terminate on either a run-off or cut-off basis subject to notice to the reinsurer of intent prior to the termination

date.

9. Type: Violent Incident Protection Excess of Loss

Reinsured: CMR

Reinsurer: Beazley Syndicates 623 and 2623

Scope: Policies classified by the Company as Violent Incident Protection

coverage.

Retention: \$10,000

Coverage: Policy Limit up to \$20 million

Effective Date: July 1, 2023, through July 1, 2024

Termination: CMR may terminate this agreement at any time by giving written notice

in the event of circumstances listed in the Special Termination and Funding article. CMR may elect to terminate on either a run-off or cut-off basis subject to notice to the reinsurer of intent prior to the termination

date.

#### **Affiliated Assuming Contracts**

CMICSI has entered into separate 100% quota share reinsurance contracts\*\* with each of its insurance subsidiaries. The contracts include provisions for deposit funds made by CMICSI to the subsidiaries providing them with a source of funds for payments of claims.

1. Type: Quota Share Reinsurance Agreements

Reinsured: CMV, CMR, CMS, and CMI

Scope: Losses arising under Policies in force, issued, or renewed by the

reinsured companies

Retention: None

Coverage: 100% of the ultimate net loss under policies in force, issued, or renewed

by the reinsured companies. Ultimate net loss is determined after making deductions for all recoveries, all salvages, and all claims upon other reinsurances which directly insure to the benefit of and collected by the reinsured companies. CMICSI is liable for all third-party reinsurance that

is not collected by the reinsured companies.

Rate/Premium: 100% of the written premium collected, net of all inuring reinsurance

purchased directly by the reinsured companies.

Commissions: Underwriting expenses incurred by companies in connection with the

policies ceded under these agreements

Effective date: CMV: March 31, 2016, until termination

CMR: October 1, 2016, until termination CMS: September 1, 2017, until termination CMI: September 14, 2018, until termination

Termination: Cancellation may occur with 365 days' prior written notice by either

company. Coverage will remain in effect for all policies this agreement

was attached to.

#### **Nonaffiliated Assuming Contracts**

Effective January 1, 2013, Church Mutual Insurance Company, S.I. became an assuming company member of Mutual Reinsurance Bureau (Mutual Re). Mutual Re is an unincorporated joint reinsurance association located in Cherry Valley, Illinois. The purpose of Mutual Re is to facilitate reinsurance arrangements between the member companies and other insurance companies through the

<sup>\*\*</sup> CMS entered into a new *Amended and Restated Reinsurance Agreement* in October 2023 subsequent to the sale.

establishment of an office and the other member companies' appointment of an attorney-in-fact to arrange and effectuate reinsurance agreements on their behalf. The member companies are as follows: Church Mutual Insurance Company, S.I., Farm Bureau Mutual Insurance Company of Michigan, Kentucky Farm Bureau Mutual Insurance Company, Motorists Mutual Insurance Company, and Renaissance Re.

Each member company shares in the reinsurance premiums received through Mutual Re in proportion to the liability each member company assumes bears a proportionate share of losses and loss adjustment expenses incurred on reinsurance assumed and will participate in all salvage.

Each member is required to collateralize 100% of its Mutual Re liabilities including, but not limited to, its share of the unearned premium reserve, outstanding loss reserve (including incurred-but-not-reported reserve), and contingent commission reserve for which the member company is liable based on its respective participation in Mutual Re.

CMICSI's assumed business is from the Mutual Re pool and assigned risk involuntary pools. The company has ceded various types of business to Mutual Re for over 80 years. As part of its current arrangement with Mutual Re, CMICSI does not assume any of its own business ceded to Mutual Re.

#### **VI. FINANCIAL DATA**

The following financial statements reflect the financial condition of CMICSI, the lead insurance company of the Group, as reported to the commissioner of insurance in the December 31, 2022, annual statement. Adjustments made as a result of the examination are noted at the end of this section in the area captioned "Reconciliation of Surplus per Examination." Also included in this section are schedules that reflect the growth of CMICSI and the compulsory and security surplus calculation for CMICSI. The financial statements of the remaining companies included in this report are included in Appendix B

# Church Mutual Insurance Company, S.I. Assets As of December 31, 2022

	Assets	Nonadmitted Assets	Net Admitted Assets
Bonds Stocks:	\$1,191,226,122	\$	\$1,191,226,122
Common stocks Real estate:	226,218,676		226,218,676
Occupied by the company Cash, cash equivalents, and short-	10,620,217		10,620,217
term investments	96,101,567		96,101,567
Other invested assets	104,602,983		104,602,983
Receivables for securities	205,467		205,467
Investment income due and accrued	8,992,866		8,992,866
Premiums and considerations:	0,00=,000		0,002,000
Uncollected premiums and agents'			
balances in course of collection	128,580,386	7,384,672	121,195,715
Deferred premiums, agents' balances,	120,000,000	7,001,072	121,100,710
and installments booked but			
deferred and not yet due	189,070,390		189,070,390
Reinsurance:	100,010,000		100,010,000
Amounts recoverable from reinsurers	37,719,208		37,719,208
Funds held by or deposited with	07,710,200		07,710,200
reinsured companies	10,266,000		10,266,000
Other amounts receivable under	10,200,000		10,200,000
reinsurance contracts	2,017,363		2,017,363
Current federal and foreign income tax	2,017,000		2,017,000
recoverable and interest thereon	28,787,230		28,787,230
Net deferred tax asset	44,542,000	970,000	43,572,000
Guaranty funds receivable or on deposit	892,858	910,000	892,858
Electronic data processing equipment	092,000		092,030
and software	19,135,810	17,555,817	1,579,993
Furniture and equipment, including	19, 133,010	17,333,617	1,579,995
health care delivery assets	2 254 607	2,254,697	0
Receivable from parent, subsidiaries,	2,254,697	2,254,097	U
and affiliates	5,440,928		5,440,928
Write-ins for other than invested assets:	3,440,920		3,440,920
	00 005 400		00 005 400
Receivables from FCIC	29,065,190		29,065,190
CSV-Life Insurance	24,873,493		24,873,493
Prepaid Pension Costs	7,017,177	7,017,177	0
Prepaid Expenses	6,107,297	6,107,297	2
Other Receivables	5,976,767		5,976,767
DDC Segregated Funds	3,061,282		3,061,282
Deductible Recoverable	72,367		72,367
Total Assets	<u>\$2,182,848,342</u>	<u>\$41,289,660</u>	<u>\$2,141,558,682</u>

# Church Mutual Insurance Company, S.I. Liabilities, Surplus, and Other Funds As of December 31, 2022

Losses		\$ 685,017,115
Reinsurance payable on paid loss and loss adjustment		4.054.000
expenses		4,351,268
Loss adjustment expenses		146,014,760
Commissions payable, contingent commissions, and other		00 504 500
similar charges		29,521,532
Other expenses (excluding taxes, licenses, and fees)		33,005,759
Taxes, licenses, and fees (excluding federal and foreign		F F00 7F0
income taxes)		5,560,753
Borrowed money and interest thereon		249,344
Unearned premiums		557,415,663
Advance premium		5,917,064
Dividends declared and unpaid:		40.055.000
Policyholders		16,955,968
Ceded reinsurance premiums payable (net of ceding		<b></b>
commissions)		77,753,908
Funds held by company under reinsurance treaties		1,770,753
Amounts withheld or retained by company for account of		
others		8,848,102
Payable for securities		7,090,027
Write-ins for liabilities:		
Reserve for Pension & Deferred Compensation		20,689,591
Funds Held Under Deductible Programs		<u>241,554</u>
Total Liabilities		1,600,403,159
Write-ins for special surplus funds:		
Guaranty Fund	\$ 1,600,000	
Common capital stock	5,000,000	
Gross paid in and contributed surplus	8,875,000	
Unassigned funds (surplus)	<u>525,680,523</u>	
Surplus as Regards Policyholders		<u>541,155,523</u>
Total Liabilities and Surplus		\$2,141,558,682

# Church Mutual Insurance Company, S.I. Summary of Operations For the Year 2022

Underwriting Income Premiums earned		\$ 999,973,494
Deductions:    Losses incurred    Loss adjustment expenses incurred    Other underwriting expenses incurred Total underwriting deductions Net underwriting gain (loss)	\$584,248,657 107,636,258 333,292,810	<u>1,025,177,725</u> (25,204,231)
Investment Income		
Net investment income earned	37,842,887	
Net realized capital gains (losses)	<u>(14,409,051</u> )	22 422 626
Net investment gain (loss)		23,433,836
Other Income  Net gain (loss) from agents' or premium balances charged off  Finance and service charges not included in premiums  Write-ins for miscellaneous income:  OPEB Curtailment Gain  Miscellaneous  Increase in Cash Value of Life Insurance  Interest on Reinsurance Contract  Interest on Borrowed Money  Total other income	(1,212,384) 1,513,319 28,616,022 843,640 370,099 9,306 (8,504)	30,131,497
Net income (loss) before dividends to policyholders and before federal and foreign income taxes		28,361,102
Dividends to policyholders		11,857,842
Net income (loss) after dividends to policyholders but before federal and foreign income taxes Federal and foreign income taxes incurred		16,503,260 18,896,000
Net Income (Loss)		\$ (2,392,740)

# Church Mutual Insurance Company, S.I. Cash Flow For the Year 2022

Premiums collected net of reinsurance Net investment income Miscellaneous income Total			\$1,004,282,257 42,669,248 30,131,497 1,077,083,002
Benefit- and loss-related payments Commissions, expenses paid, and		\$551,047,022	1,077,003,002
aggregate write-ins for deductions Dividends paid to policyholders		433,485,755 12,896,847	
Federal and foreign income taxes paid (recovered)		<u>(12,441,995</u> )	
Total deductions		,	984,987,629
Net cash from operations			92,095,373
Proceeds from investments sold, matured, or repaid:			
Bonds	\$871,679,852		
Stocks Real estate	33,235,355 88,110		
Other invested assets	9,102,042		
Net gains (losses) on cash, cash	2,12=,21=		
equivalents, and short-term	(40.700)		
investments Miscellaneous proceeds	(10,522) 6,883,494		
Total investment proceeds	0,003,494	920,978,330	
Cost of investments acquired (long-		,	
term only):			
Bonds	926,039,167		
Stocks Other invested assets	20,678,230 5,021,247		
Total investments acquired		951,738,644	
Net cash from investments			(30,760,314)
Cash from financing and miscellaneous			
sources:			
Borrowed funds		(241,496)	
Dividends to stockholders		6,200,000	
Other cash provided (applied) Net cash from financing and		<u>(37,303,424)</u>	
miscellaneous sources			(43,744,920)
Reconciliation:			
Net Change in Cash, Cash			
Equivalents, and Short-Term			
Investments			17,590,140
Cash, cash equivalents, and short-term			
investments: Beginning of year			78,511,427
0 0,			
End of Year			<u>\$ 96,101,567</u>

# Church Mutual Insurance Company, S.I. Compulsory and Security Surplus Calculation December 31, 2022

Assets Less liabilities Adjusted surplus		\$2,141,558,682 
Annual premium: Lines other than accident and health Factor	\$1,039,377,097 	207,875,419
Medical Malpractice Factor	\$ 34,141,950 50%	17,070,975
Compulsory surplus (subject to a minimum of \$2 million)		224,946,394
Compulsory Surplus Excess (Deficit)		\$ 316,209,129
Adjusted surplus (from above)		\$ 541,155,523
Security surplus (140% of compulsory surplus, factor reduced 1% for each \$33 million in premium written in excess of \$10 million, with a minimum factor of 110%)		247,441,033
Security Surplus Excess (Deficit)		\$ 293,714,490

# Church Mutual Insurance Company, S.I. Analysis of Surplus For the Five-Year Period Ending December 31, 2022

The following schedule details items affecting surplus during the period under examination as reported by the company in its filed annual statements:

	2022	2021	2020	2019	2018
Surplus, beginning of					
vear	\$570.751.700	\$532,979,509	\$679,430,373	\$619,857,648	\$703.689.554
Net income	(2,392,740)	43,274,957	80,183,588	17,504,086	(85,211,082)
Change in net unrealized	,	, ,			, , , ,
capital gains/losses	(47,014,084)	19,863,726	520,196	43,224,377	(7,259,449)
Change in net deferred					
income tax	10,028,000	20,702,000	(30,720,000)	6,639,000	2,789,000
Change in nonadmitted					
assets	(2,735,148)	(16,045,547)	11,051,574	1,892,442	2,146,874
Change in provision for	7.704	0.40.000	(055.04.4)	(222)	44.000
reinsurance	7,764	248,389	(255,914)	(238)	14,282
Transferred from			E 000 000		
surplus			5,000,000		
Surplus adjustments: Paid in		7,700,000	1,175,000		
Transferred to capital		7,700,000	(5,000,000)		
Dividends to			(0,000,000)		
stockholders	(6,200,000)	(51,000,000)	(197,630,383)		
Write-ins for gains and	(0,200,000)	(0.,000,000)	(101,000,000)		
(losses) in surplus:					
Changé in Post					
Retirement Liability					
SSAP 92	11,944,083	3,990,062	3,694,747	(9,761,000)	5,823,085
Tax Impact of Re-					
evaluation of SSAP					
92 & 102	3,929,107	2,736,020	(2,262,734)	(2,034,257)	3,513,639
Change in Pension			(10.000.000)		(= 0.40.040)
Liability SSAP 102	2,836,843	6,302,584	(12,206,938)	1,154,299	(7,246,818)
Surplus Impact of					
Application of Settlement					
=					
Accounting to Defined Benefit Plan				954,017	1,598,563
Delilied Delielit Flati				<del>334</del> ,017	1,080,000
Surplus, End of Year	<u>\$541,155,523</u>	<u>\$570,751,700</u>	<u>\$532,979,509</u>	\$679,430,373	\$619,857,648

Growth of Church Mutual Insurance Company, S.I.

.,	Admitted		Surplus as Regards	Net
Year	Assets	Liabilities	Policyholders	Income
2022	\$2,141,558,682	\$1,600,403,159	\$541,155,523	\$(2,392,740)
2021	2,120,745,617	1,549,993,917	570,751,700	43,274,957
2020	2,011,141,597	1,478,162,088	532,979,509	80,183,588
2019	1,981,276,274	1,301,845,901	679,430,373	17,504,086
2018	1,831,626,025	1,211,768,377	619,857,648	(85,211,082)
2017	1,739,843,576	1,036,154,022	703,689,554	28,536,835

Year	Gross Premium Written	Net Premium Written	Premium Earned	Loss and LAE Ratio	Expense Ratio	Combined Ratio
2022	\$1,251,929,283	\$1,055,959,889	\$999,973,494	69.2%	32.8%	101.9%
2021	1,123,390,998	934,049,425	907,378,451	64.4	34.8	99.3
2020	1,059,540,559	904,793,235	847,671,455	68.3	35.7	104.1
2019	931,133,193	845,741,493	806,823,684	69.4	34.2	103.6
2018	840,425,577	772,190,829	750,707,746	86.0	33.7	119.6
2017	791,794,914	730,427,072	697,372,303	66.6	33.2	99.7

Over the five-year examination period, CMICSI experienced growth of its admitted asset of 23.1%, supported by premium income from other insurance entities through quota share agreements. At the same time, its surplus also contracted by 23.1%. The contraction of surplus during the examination period is due largely to the restructuring of the Group that took place on January 1, 2020. As a result of the new mutual holding company structure, CMICSI transferred 100% of its shares in all insurance entities to CMHC, and 100% of its shares in non-insurance entities to CM Companies, Inc., which reduced its surplus.

CMICSI assumes 100% of the business written by its insurance affiliates. Over the examination period, the Group posted a 58.1% and 44.6% increase in gross and net premium written premiums, respectively. Direct premium written by the affiliated insurance companies increased 155% and their share of the total premium written by the Group increased from 11.2% in 2018 to 14.3% in 2022.

During the period under examination, net results varied, with a net income reported in three of the five years. The combined ratio was above 100% in four of the five years with a high of 119.6% in 2018 which coincides with a spike in the net loss ratio to 86% due mainly to catastrophic weather events. The Group has begun implementing various loss-prevention strategies to mitigate these losses going

forward which include stopping property writings in some regions, changes in underwriting standards, and a focus on increased writings in casualty lines.

## **Reconciliation of Surplus per Examination**

No adjustments were made to the surplus as a result of the examination. The amount of surplus reported by the company as of December 31, 2022, is accepted.

#### **Examination Reclassifications**

There were no examination reclassifications as a result of this examination.

#### **VII. SUMMARY OF EXAMINATION RESULTS**

#### **Compliance with Prior Examination Report Recommendations**

Specific recommendations included in the previous separate examination reports dated as of December 31, 2017, are listed below. The actions taken by the companies as a result of the recommendations were as follows:

#### Church Mutual Insurance Company, S.I:

 Custodial Agreements—It is recommended that the company amend its custodial agreement to include the guideline provisions contained in the NAIC Financial Condition Examiners Handbook.

Action—Compliance.

2. Report on Executive Compensation—It is recommended that the company comply with s. 611.63 (4) Wis. Stat., by reporting all compensation received by officers, executive management, and directors in accordance with the instructions stated in the Report on Executive Compensation.

Action—Compliance.

#### CM Select Insurance Company:

1. <u>Report on Executive Compensation</u>—It is recommended that the company comply with s. 611.63 (4) Wis. Stat., by reporting all compensation received by officers, executive management, and directors in accordance with the instructions stated in the Report on Executive Compensation.

Action—Compliance.

### CM Vantage Specialty Insurance Company:

1. <u>Report on Executive Compensation</u>—It is recommended that the company comply with s. 611.63 (4) Wis. Stat., by reporting all compensation received by officers, executive management, and directors in accordance with the instructions stated in the Report on Executive Compensation.

Action—Compliance.

#### **Summary of Current Examination Results**

This section contains comments and elaboration on those areas where adverse findings were noted or where unusual situations existed. Comment on the remaining areas of the Group's operations is contained in the examination work papers.

#### Church Mutual Insurance Company, S.I:

#### **Conflict of Interest:**

During the review of the company's conflict of interest disclosure forms, the company was not able to provide the forms for some officers listed on the Jurat page in 2021. The company indicated that the completed conflict of interest statements for 2021 were not properly saved in a network folder. It is recommended that each of the company's officers, directors, and key employees annually make conflict of interest disclosures to the company and that the company retain the disclosures in the company's records from examination to examination, in compliance with the relevant directive of the commissioner of insurance.

#### **CM Select Insurance Company**:

The current examination resulted in no recommendations for CMS.

#### CM Vantage Specialty Insurance Company:

The current examination resulted in no recommendations for CMV.

#### **CM Indemnity Insurance Company**:

The current examination resulted in no recommendations for CMI.

## **CM Regent Insurance Company**:

The current examination resulted in no recommendations for CMR.

#### VIII. CONCLUSION

Church Mutual Group included five property and casualty insurance companies, all domiciled in Wisconsin as of December 31, 2022. The current examination, which covered the period from January 1, 2018, to December 31, 2022, included all five insurance companies, with CMICSI acting as a lead insurance company, because it assumes 100% of the business written by its insurance affiliates.

Effective January 1, 2020, as part of the new mutual holding company structure, CMICSI became a stock insurance company, and its previous subsidiaries became a member of a holding company system, where CMHC became the ultimate controlling party.

The Group has grown year-over-year at a steady pace. The Group's gross and net written premium increased 58.1% and 44.6%, respectively, over the examination period. At the same time, the profitability of the Group's underwriting performance was mixed as the combined ratio remained mostly over 100% during the examination period. Church Mutual Group is implementing a new strategy to mitigate the Catastrophe Losses that the company has been experiencing.

The current examination determined that all companies included in this report complied with the recommendations from the prior examination. The examination resulted in one recommendation for CMICSI. There were no adjustments to the surplus and no reclassifications of account balances.

#### IX. SUMMARY OF COMMENTS AND RECOMMENDATIONS

#### Church Mutual Insurance Company, S.I:

1. Page 36 - Conflict of Interest—It is recommended that each of the company's officers, directors, and key employees annually make conflict of interest disclosures to the company and that the company retain the disclosures in the company's records from examination to examination, in compliance with the relevant directive of the commissioner of insurance.

#### X. ACKNOWLEDGMENT

The courtesy and cooperation extended by the officers and employees of the Group during the course of the examination are acknowledged.

In addition to the undersigned, the following representatives of the Office of the Commissioner of Insurance, State of Wisconsin, participated in the examination:

#### Name Title

lan Anderson Caleb Lindert Kenton Harrison Adam Donovan, CISSP Kongmeng Yang, AFE Jerry DeArmond, CFE

Abdolkonder

Insurance Financial Examiner Insurance Financial Examiner Insurance Financial Examiner IT Specialist Quality Control Specialist Reserve Specialist

Respectfully submitted,

Abdel-Aziz T. Kondoh Examiner-in-Charge

## XI. Subsequent Events

On April 14, 2023, a Form A, Change in Control, was filed with the Wisconsin Office of the Commission of Insurance (OCI) by MGT Partners LLC, Michael Topol, Graham Topol, Riviera Capital Partners I, LP, Riviera Capital Partners II, LP and Riviera Capital Partners SPV III, LP, regarding the intended acquisition of 100% of the outstanding stock of CM Select Insurance Company. The transaction was approved by the OCI on September 26, 2023, and subsequently closed with an effective date of October 1, 2023.

#### XII. Appendix A: Management and Control

## **Church Mutual Insurance Company, S.I.**

#### **Board of Directors**

The board of directors of CMICSI consists of 11 members. Directors are elected annually by the shareholders to serve a one-year term. Officers are elected at the annual board meeting. Currently, the board of directors of CMICSI consists of the same people as the board of directors of CMHC. Officers serving for CMHC also serve in the same capacity for CMICSI. CMICSI's bylaws allow for the formation of certain committees by the board of directors. The committees formed by the board of directors of CMHC also serve in the same capacity for CMICSI.

#### **CM Indemnity Insurance Company**

#### **Board of Directors**

The board of directors of CM Indemnity Insurance Company consists of six members. Directors are elected annually by the shareholder to serve a one-year term. Officers are elected at the annual board meeting. Members of the company's board of directors may also be members of other boards of directors in the Group.

Currently, the board of directors of the company consists of the following persons:

Name and Residence	Principal Occupation	Term Expires
Dwayne A. Gantz Kronenwetter, Wisconsin	Senior Vice President CFO & Treasurer	2024
Scott M. Names Wausau, Wisconsin	Senior Vice President Shared Services	2024
Alan S. Ogilvie Fitchburg, Wisconsin	President	2024
Richard V. Poirier Lac du Flambeau, Wisconsin	Chief Executive Officer	2024
Kevin D. Root Bradenton, Florida	Senior Vice President Sales & Customer Experience	2024
Michael M. Smith Gleason, Wisconsin	Senior Vice President Secretary & General Counsel	2024

#### Officers of the Company

Name

Pamela W. Stampen

The officers currently serving are as follows:

Richard V. Poirier	Chief Executive Officer
Alan S. Ogilvie	President
Michael M. Smith	SVP – Secretary & General Counsel
Dwayne A. Gantz	Treasurer, CFO, & Senior Vice President
Cynthia M. Brandt	Assistant Secretary
Rebecca A. Hudzik-Presson	Vice President – Chief Claims Officer
Craig S. Huss	Vice President – Chief Information Officer
Stephanie I. Lynn	Vice President – ERM & Chief Risk Officer
Scott M. Names	Senior Vice President – Shared Services
Randall W. Oja	VP – Product & Chief Actuary
Kevin D. Root	SVP – Sales & Customer Experience
Pamela J. Rushing	President-Subsidiaries, Chief Underwriting Office

Office

Senior Vice President - Chief People Officer

#### **CM Regent Insurance Company**

#### **Board of Directors**

The board of directors of CM Regent Insurance Company consists of six members.

Directors are elected annually by the shareholders to serve a one-year term. Officers are elected at the annual board meeting. Members of the company's board of directors may also be members of other boards of directors in the Group.

Currently, the board of directors of the company consists of the following persons:

Name and Residence	Principal Occupation	Term Expires
Dwayne A. Gantz Kronenwetter, Wisconsin	Senior Vice President CFO & Treasurer	2024
Alan S. Ogilvie Fitchburg, Wisconsin	Chief Executive Officer	2024
Richard V. Poirier Lac du Flambeau, Wisconsin	Chairman of the Board	2024
Kevin D. Root Bradenton, Florida	Senior Vice President Sales & Customer Experience	2024
Michael M. Smith Gleason, Wisconsin	Senior Vice President Secretary & General Counsel	2024
Pamela J. Rushing Franklin, Wisconsin	President	2024

#### Officers of the Company

Name

Randall W. Oja

The officers currently serving are as follows:

Alan S. Ogilvie	Chief Executive Officer
Pamela J. Rushing	President
Michael M. Smith	SVP – Secretary & General Counsel
Dwayne A. Gantz	Treasurer, CFO & Senior Vice President
Cynthia M. Brandt	Assistant Secretary
Brett E Eater	Vice President – Chief Underwriting Officer
Rebecca A. Hudzik-Presson	Vice President – Chief Claims Officer
Craig S. Huss	Vice President – Chief Information Officer
Stephanie I. Lynn	Vice President – ERM & Chief Risk Officer
Scott M. Names	Senior Vice President – Shared Services
Kevin D. Root	SVP – Sales & Customer Experience
Pamela W. Stampen	Senior Vice President – Chief People Officer

Office

Vice President – Product & Chief Actuary

#### **CM Select Insurance Company**

#### **Board of Directors**

The board of directors of CM Select Insurance Company consisted of six members at the time of entity sale on October 1<sup>st</sup>, 2023. Directors were elected annually by the shareholders to serve a one-year term. Officers were elected at the annual board meeting. Members of the company's board of directors may also have been members of other boards of directors in the Group.

At the time of entity sale on October 1<sup>st</sup>, 2023, the board of directors of the company consisted of the following persons:

Name and Residence	Principal Occupation	Term Expires
Dwayne A. Gantz Kronenwetter, Wisconsin	Senior Vice President CFO & Treasurer	2024
Alan S. Ogilvie Fitchburg, Wisconsin	Chief Executive Officer	2024
Richard V. Poirier Lac du Flambeau, Wisconsin	Chairman of the Board	2024
Kevin D. Root Bradenton, Florida	Senior Vice President Sales & Customer Experience	2024
Michael M. Smith Gleason, Wisconsin	Senior Vice President Secretary & General Counsel	2024
Pamela J. Rushing Franklin, Wisconsin	President-Subsidiaries & Chief Underwriting Officer	2024

#### Officers of the Company

Name

The officers who served were as follows:

Alan S. Ogilvie	Chief Executive Officer
Kurtis L. Brandau	President
Michael M. Smith	SVP –Secretary & General Counsel
Dwayne A. Gantz	Treasurer, CFO, & Senior Vice President

Office

#### Name

Cynthia M. Brandt
Robert M. Buckley
Rebecca A. Hudzik-Presson
Craig S. Huss
Stephanie I. Lynn
Scott M. Names
Randall W. Oja
Kevin D. Root
Pamela J. Rushing
Lester J. Smith
Pamela W. Stampen

#### Office

Assistant Secretary
EVP – Operations
Vice President – Chief Claims Officer
Vice President – Chief Information Officer
Vice President – ERM & Chief Risk Officer
Senior Vice President – Shared Services
VP – Product & Chief Actuary
SVP – Sales & Customer Experience
President-Subsidiaries, Chief Underwriting Officer
VP – CM Select Chief Information Officer

Senior Vice President – Chief People Officer

#### **CM Vantage Specialty Insurance Company**

#### **Board of Directors**

The board of directors of CM Vantage Specialty Insurance Company consists of six members. Directors are elected annually by the shareholders to serve a one-year term. Officers are elected at the annual board meeting. Members of the company's board of directors may also be members of other boards of directors in the Group.

Currently, the board of directors of company consists of the following persons:

Name and Residence	Principal Occupation	Term Expires
Dwayne A. Gantz Kronenwetter, Wisconsin	Senior Vice President CFO & Treasurer	2024
Alan S. Ogilvie Fitchburg, Wisconsin	Chief Executive Officer	2024
Richard V. Poirier Lac du Flambeau, Wisconsin	Chairman of the Board	2024
Kevin D. Root Bradenton, Florida	Senior Vice President Sales & Customer Experience	2024
Michael M. Smith Gleason, Wisconsin	Senior Vice President Secretary & General Counsel	2024
Pamela J. Rushing Franklin, Wisconsin	President	2024

#### Officers of the Company

The officers currently serving are as follows:

Name	Office
INAIIIC	Office

Chief Executive Officer
President
Secretary, SVP & General Counsel
Treasurer, SVP – Chief Financial Officer
Assistant Secretary
Vice President – Chief Claims Officer
Vice President – Chief Information Officer
Vice President – ERM & Chief Risk Officer
Senior Vice President – Shared Services
VP – Product & Chief Actuary
SVP – Sales & Customer Experience
Senior Vice President – Chief People Officer
VP –Chief Underwriting Officer

# XIII. Appendix B: Financial Data

# **CM Indemnity Insurance Company**

## CM Indemnity Insurance Company Assets As of December 31, 2022

	Assets	Nonadmitted Assets	Net Admitted Assets
Bonds	\$20,905,192	\$	\$20,905,192
Cash, cash equivalents, and short-term investments Investment income due and accrued Total assets excluding separate accounts, segregated accounts and	411,872 105,685		411,872 105,685
protected cell assets	21,422,749		21,422,749
Total Assets	<u>\$21,422,749</u>	\$	\$21,422,749
Liabilities, Surpl	nsurance Compan us, and Other Fund ember 31, 2022		
Current federal and foreign income taxes Total Liabilities			\$ 76,620 76,620
Common capital stock Gross paid in and contributed surplus Unassigned funds (surplus)		\$ 5,000,000 15,000,000 	
Surplus as Regards Policyholders			21,346,128
Total Liabilities and Surplus			<u>\$21,422,749</u>

#### **CM Indemnity Insurance Company Summary of Operations** For the Year 2022

Inv	estn	nant	Inco	·mα
1117	<b>ESIII</b>	IEIIL	HILL	ЛIIU

Net investment income earned 370,979 Net realized capital gains (losses) (5,758)Net investment gain (loss)

365,221

#### Other Income

Net income (loss) before dividends to policyholders and before federal and foreign income taxes

365,221

Net income (loss) after dividends to policyholders but before federal and foreign income taxes

365,221

Federal and foreign income taxes incurred

77,000

Net Income (Loss)

\$288,221

#### **CM Indemnity Insurance Company Cash Flow** For the Year 2022

Net investment income	\$ 444,54 <u>8</u>
Total	444,548

Federal and foreign income taxes

\$ 76,570

paid (recovered)

76,570

Total deductions Net cash from operations 367,978

Proceeds from investments sold,

matured, or repaid:

Bonds \$3,460,692

Total investment proceeds 3,460,692

Cost of investments acquired (long-

term only):

Bonds 4,606,803

Total investments acquired 4,606,803

Net cash from investments (1,146,111)

Reconciliation:

Net Change in Cash, Cash Equivalents, and Short-Term

Investments

(778, 133)

Cash, cash equivalents, and short-

term investments:

Beginning of year 1,190,005

End of Year \$ 411,872

# **CM Regent Insurance Company**

## CM Regent Insurance Company Assets As of December 31, 2022

	Assets	Nonadmitted Assets	Net Admitted Assets
Bonds Stocks:	\$109,442,380	\$	\$109,442,380
Common stocks Cash, cash equivalents, and short-term	21,310,923		21,310,923
investments Investment income due and accrued	5,823,455 603,258		5,823,455 603,258
Premiums and considerations: Uncollected premiums and agents' balances in course of collection	3,416,760	51,355	3,365,405
Deferred premiums, agents' balances, and installments booked but deferred and not yet due	2,732,414		2,732,414
Reinsurance: Amounts recoverable from reinsurers Funds held by or deposited with	2,802,753		2,802,753
reinsured companies Other amounts receivable under	250,000		250,000
reinsurance contracts Current federal and foreign income tax	135,203		135,203
recoverable and interest thereon Write-ins for other than invested assets:	32,396		32,396
Other Intangible Assets Deductible Recovery	1,500,000 891	1,500,000	<u>891</u>
Total assets excluding separate accounts, segregated accounts and			
protected cell assets	148,050,434	1,551,354	146,499,079
Total Assets	<u>\$148,050,434</u>	<u>\$1,551,354</u>	<u>\$146,499,079</u>

# CM Regent Insurance Company Liabilities, Surplus, and Other Funds As of December 31, 2022

		* 40.000.000
Losses		\$ 10,693,382
Reinsurance payable on paid loss and loss adjustment		
expenses		126,942
Loss adjustment expenses		591,291
Commissions payable, contingent commissions, and other		
similar charges		37,036
Other expenses (excluding taxes, licenses, and fees)		1,805,305
Taxes, licenses, and fees (excluding federal and foreign		
income taxes)		149,674
Current federal and foreign income taxes		818,000
Ceded reinsurance premiums payable (net of ceding		
commissions)		2,628,013
Funds held by company under reinsurance treaties		5,016,375
Amounts withheld or retained by company for account of		
others		140,220
Provision for reinsurance		5,708
Payable to parent, subsidiaries, and affiliates		573,124
Write-ins for liabilities:		,
Other Payables		1,506,022
Total liabilities excluding protected cell liabilities		24,091,092
31		
Total Liabilities		24,091,092
		_ :, : : :, : : =
Common capital stock	\$ 5.000.000	
	. , ,	
Shaddighda harrad (darphad)	00,002,001	
Surplus as Regards Policyholders		122,407,987
Carpiae ae riogarae r enegriciaere		122,101,001
Total Liabilities and Surplus		<u>\$146,499,079</u>
Common capital stock Gross paid in and contributed surplus Unassigned funds (surplus) Surplus as Regards Policyholders Total Liabilities and Surplus	\$ 5,000,000 24,025,000 93,382,987	

# CM Regent Insurance Company Summary of Operations For the Year 2022

Underwriting Income		
Deductions: Losses incurred	\$(2,841,554)	
Loss adjustment expenses incurred	(1,234,887)	
Other underwriting expenses incurred	149,819	
Total underwriting deductions		\$(3,926,622)
Net underwriting gain (loss) not including protected cells		3,926,622
Net underwriting gain (loss)		3,926,622
Investment Income		
Net investment income earned	2,475,716	
Net realized capital gains (losses)	<u>(20,564)</u>	
Net investment gain (loss)		2,455,153
Other Income		
Net gain (loss) from agents' or premium balances charged		
off	(499)	
Write-ins for miscellaneous income:		
Misc. Income (Expense)	<u> </u>	(000)
Total other income		(309)
Net income (loss) before dividends to policyholders and		
before federal and foreign income taxes		6,381,384
Net income (loss) after dividends to policyholders but before		
federal and foreign income taxes		6,381,384
Federal and foreign income taxes incurred		1,221,000
Not Income (Loss)		\$5,160,384
Net Income (Loss)		<u>\$5, 100,564</u>

# CM Regent Insurance Company Cash Flow For the Year 2022

Premiums collected net of reinsurance Net investment income Miscellaneous income Total			\$(535,202) 2,530,127 2,199,610 4,194,535
Benefit- and loss-related payments Commissions, expenses paid, and aggregate write-ins for		\$ (609,925)	
deductions Federal and foreign income		983,314	
taxes paid (recovered) Total deductions Net cash from operations		1,874,808	<u>2,248,197</u> 1,946,338
Proceeds from investments			, ,
sold, matured, or repaid: Bonds Total investment proceeds	<u>\$17,619,468</u>	17,619,468	
Cost of investments acquired (long-term only):			
Bonds Total investments acquired Net cash from investments	<u>21,554,655</u>	21,554,655	(3,935,187)
Other cash provided (applied) Net cash from financing and		(994,654)	
miscellaneous sources			<u>(994,654</u> )
Reconciliation: Net Change in Cash, Cash Equivalents, and Short-Term			
Investments Cash, cash equivalents, and short-term investments:			(2,983,504)
Beginning of year			8,806,959
End of Year			<u>\$5,823,455</u>

# **CM Select Insurance Company**

## CM Select Insurance Company Assets As of December 31, 2022

	Assets	Nonadmitted Assets	Net Admitted Assets
Bonds	\$21,248,011	\$	\$21,248,011
Cash, cash equivalents, and short-term			
investments	2,107,919		2,107,919
Investment Income due and accrued	106,945		106,945
Premiums and considerations:			
Uncollected premiums and agents'			
balances in course of collection	2,060,156	1,181	2,058,975
Deferred premiums, agents' balances,			
and installments booked but			
deferred and not yet due	1,201,810		1,201,810
Reinsurance:			
Amounts recoverable from reinsurers	304,677		304,677
Current federal and foreign income tax			
recoverable and interest thereon	20,647		20,647
Net deferred tax asset	74,000		74,000
Guaranty funds received or on deposits	5,911		5,911
Write-ins for other than invested assets:			
Other Receivables	26,354		<u>26,354</u>
Total assets excluding separate			
accounts, segregated accounts and			
protected cell assets	27,156,429	<u>1,181</u>	27,155,248
Total Assets	\$27,156,429	<u>\$1,181</u>	<u>\$27,155,248</u>

# CM Select Insurance Company Liabilities, Surplus, and Other Funds As of December 31, 2022

Commissions payable, contingent commissions, and other		
similar charges		\$ (949,687)
Other expenses (excluding taxes, licenses, and fees)		771,156
Taxes, licenses, and fees (excluding federal and foreign		
income taxes)		190,526
Advance premium		260,223
Ceded reinsurance premiums payable (net of ceding		
commissions)		4,187,813
Funds held by company under reinsurance treaties		16,225
Amounts withheld or retained by company for account of		
others		4,911
Provision for reinsurance		26,984
Payable to parent, subsidiaries, and affiliates		<u>870,555</u>
Total Liabilities		5,378,707
Common capital stock	\$4,000,000	
Gross paid in and contributed surplus	16,000,000	
Unassigned funds (surplus)	<u>1,776,541</u>	
Surplus as Regards Policyholders		<u>21,776,54</u>
Takal Liabilitia and Complex		<b>607.455.040</b>
Total Liabilities and Surplus		<u>\$27,155,248</u>

# CM Select Insurance Company Summary of Operations For the Year 2022

Investment Income Net investment income earned Net realized capital gains (losses) Net investment gain (loss)	430,486 (8,621)	421,865
Other Income Write-ins for miscellaneous income: Miscellaneous	(614)	(614)
Total other income  Net income (loss) before dividends to policyholders and		<u>(614)</u>
before federal and foreign income taxes		421,251
Federal and foreign income taxes incurred		107,000
Net Income (Loss)		<u>\$314,251</u>

## CM Select Insurance Company Cash Flow For the Year 2022

Premiums collected net of reinsurance Net investment income Miscellaneous income			\$ 850,181 463,029 (614)
Total Benefit- and loss-related payments Commissions, expenses paid, and aggregate write-ins for		\$ 510,715	1,312,595
deductions Federal and foreign income taxes		3,608	
paid (recovered) Total deductions Net cash from operations		<u>128,571</u>	642,894 669,701
Proceeds from investments sold, matured, or repaid: Bonds Total investment proceeds	<u>\$3,715,866</u>	3,715,866	
Cost of investments acquired (long- term only): Bonds Total investments acquired Net cash from investments	4,210,831	4,210,831	(494,965)
Cash from financing and miscellaneous sources: Other cash provided (applied) Net cash from financing and miscellaneous sources		615,927	615,927
Reconciliation: Net Change in Cash, Cash Equivalents, and Short-Term Investments Cash, cash equivalents, and short-			790,664
term investments: Beginning of year			1,317,255
End of Year			<u>\$2,107,919</u>

## **CM Vantage Specialty Insurance Company**

# CM Vantage Specialty Insurance Company Assets As of December 31, 2022

As of December 31, 2022				
	Assets	Nonadmitted Assets	Net Admitted Assets	
Bonds	\$57,746,884	\$	\$57,746,884	
Cash, cash equivalents, and short-term				
investments	13,148,454		13,148,454	
Investment income due and accrued	286,184		286,184	
Premiums and considerations:				
Uncollected premiums and agents' balances in course of collection	12,997,067	1,241,471	11,755,596	
Reinsurance:	12,997,007	1,241,471	11,733,390	
Amounts recoverable from reinsurers	2,840,591		2,840,591	
Net deferred tax asset	752,000	157,000	595,000	
Total Assets	<u>\$87,771,180</u>	<u>\$1,398,471</u>	<u>\$86,372,709</u>	
Liabilities, Sur	ialty Insurance Con plus, and Other Fun cember 31, 2022			
Commissions payable, contingent commis	ssions and other			
similar charges			\$(3,847,890)	
Other expenses (excluding taxes, licenses	s, and fees)		3,882,823	
Current federal and foreign income taxes			175,533	
Ceded reinsurance premiums payable (ne	et of ceding		00 545 000	
commissions)			20,517,326	
Funds held by company under reinsurance Amounts withheld or retained by company			5,018,600	
others	rior account or		295,634	
Provision for reinsurance			41,880	
Payable to parent, subsidiaries, and affilia	tes		2,792,579	
Write-ins for liabilities:				
Other Payables			<u>336,040</u>	
Total Liabilities			29.212.528	

# CM Vantage Specialty Insurance Company Summary of Operations For the Year 2022

Investment Income Net investment income earned Net realized capital gains (losses) Net investment gain (loss)	\$1,233,099 (2,949)	1,230,150
Other Income Write-ins for miscellaneous income: Miscellaneous Total other income	(12,344)	(12,344)
Net income (loss) after dividends to policyholders but before federal and foreign income taxes Federal and foreign income taxes incurred		1,217,805 472,000
Net Income (Loss)		<u>\$ 745,805</u>

## CM Vantage Specialty Insurance Company Cash Flow For the Year 2022

Premiums collected net of reinsurance Net investment income Miscellaneous income Total			\$2,186,266 1,335,754 (12,344) 3,509,676
Benefit- and loss-related payments		\$2,197,022	
Commissions, expenses paid, and aggregate write-ins for deductions Federal and foreign income taxes paid (recovered)		(5,683) _ 287,523	
Total deductions Net cash from operations			2,478,962 1,030,714
Proceeds from investments sold,			,,,,,,,,,,,,,,,,,,,,,,,,,,,,,,,,,,,,,,,
matured, or repaid: Bonds Total investment proceeds Cost of investments acquired	\$7,691,456	7,691,456	
(long-term only): Bonds Total investments acquired Net cash from investments	9,773,885	9,773,885	(2,082,430)
Cash from financing and miscellaneous sources: Other cash provided (applied) Net cash from financing and miscellaneous sources		<u>1,242,969</u>	<u>1,242,969</u>
Reconciliation: Net Change in Cash, Cash Equivalents, and Short-Term Investments Cash, cash equivalents, and short-term investments:			191,253
Beginning of year			12,957,202
End of Year			<u>\$13,148,455</u>